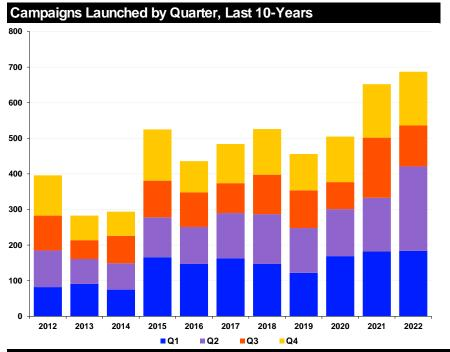
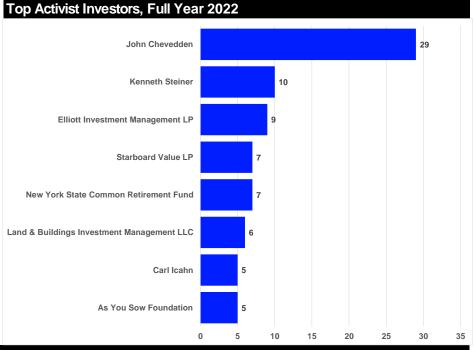
SHAREHOLDER ACTIVISM

DEALS INTELLIGENCE | FULL YEAR 2022





Fast Facts

Activists launched 687 campaigns during full Apple Inc is the largest target of a campaign year 2022, a 5% increase compared to full vear 2021

during 2022 by Shareholders-Apple Inc, who pushed for a strategic direction

John Chevedden led all other activists by 29 campaigns launched during full year 2022

Financial firms were the most targeted sector during this period with 124 campaigns

Demands for shareholder rights and seeking alternatitves account for 76% of activist demands

Goldman Sachs led all financial advisors by number of campaigns with 79 during full year 2022



An LSEG Business www.refinitiv.com/en/products/deals-intelligence

GLOBAL RANKINGS - FULL YEAR 2022

DEALS INTELLIGENCE | FULL YEAR 2022

Activist Investor								
_		Full	Year 2022	Full Year 2021 Campaigns				
_		Car	mpaigns					
Activist Investor	Total	Rank	Pending	Won	Lost	Total	Won	Lost
John Chevedden	29	1	26	0	3	9	1	0
Kenneth Steiner	10	2	8	0	2	1	0	0
Elliott Investment Management LP	9	3	4	4	1	0	0	0
New York State Common Retirement Fund	7	4	6	1	0	1	0	0
Starboard Value LP	7	4	2	4	1	6	2	1
Land & Buildings Investment Management	6	6	4	2	0	5	2	2
Saba Capital Management LP	5	7	5	0	0	8	3	0
JANA Partners LLC	5	7	3	2	0	8	5	1
Engine Capital LP	5	7	2	1	2	2	0	0
Carl Icahn	5	7	2	2	1	1	1	0
Top Ten Total	88	-	62	16	10	41	14	4

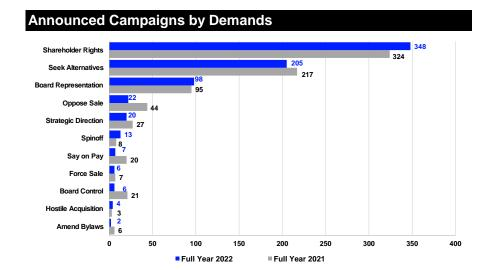
		Full Y	ear 2022	Full Year 2021				
	C	ampaig	ıns Advis	ed	Campaigns Advised			
Proxy Solicitor	Total	Rank	Activist	Company	Total	Activist	Company	
nnisfree M&A Inc	137	1	8	129	97	18	79	
Morrow Sodali	119	2	10	109	99	11	88	
D.F. King & Company	55	3	12	43	11	5	6	
Okapi Partners LLC	49	4	25	24	47	28	19	
MacKenzie Partners Inc	35	5	3	32	40	6	34	
Georgeson	35	5	2	33	61	18	43	
Kingsdale Advisors	13	7	3	10	9	1	8	
Carson Proxy Advisors Ltd	6	8	5	1	0	0	0	
Shorecrest Group Ltd	1	9	0	1	0	0	0	

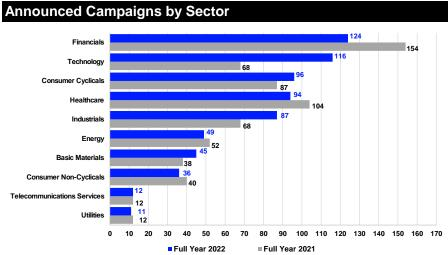
		Full Y	ear 2022	Full Year 2021			
		ampaig	ns Advise	d	Campaigns Advised		
Financial Advisor	Total	Rank	Company	Activist	Total	Company	Activist
Goldman Sachs & Co	79	1	78	1	63	63	0
JP Morgan	49	2	49	0	46	46	0
Spotlight Advisors LLC	41	3	30	11	36	25	11
BofA Securities Inc	32	4	32	0	36	36	0
Morgan Stanley & Co	31	5	30	1	35	35	0
Evercore Partners	15	6	15	0	9	9	0
Lazard	10	7	10	0	13	13	0
Moelis & Co	4	8	4	0	7	7	0
LDG Advisory LLC	3	9	0	3	2	0	2
UBS Investment Bank	1	10	1	0	7	7	0
Top Ten Total	265	-	249	16	254	241	13

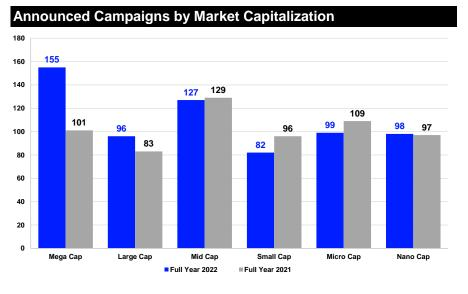
		Full Y	ear 2022	Full Year 2021 Campaigns Advised			
	C	ampaig	ıns Advis				
Legal Advisor	Total	Rank	Activist	Total	Activist	Company	
Olshan Frome Wolosky LLP	92	1	92	0	93	93	0
Sidley Austin LLP	64	2	0	64	41	1	40
Vinson & Elkins LLP	51	3	5	46	45	1	44
Schulte Roth & Zabel LLP	29	4	29	0	40	39	1
Wachtell Lipton Rosen & Katz	29	4	0	29	14	0	14
Latham & Watkins	20	6	0	20	13	0	13
Goodwin Procter LLP	17	7	0	17	7	0	7
Kirkland & Ellis	16	8	1	15	4	1	3
White & Case LLP	16	8	10	6	17	10	7
Wilson Sonsini Goodrich & Rosati	15	10	2	13	15	4	11
Top Ten Total	349	-	139	210	289	149	140

DEMAND & SECTOR DISTRIBUTION

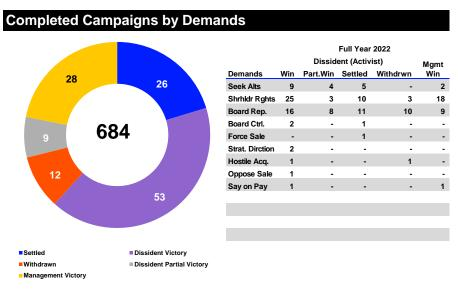
DEALS INTELLIGENCE | FULL YEAR 2022







3



SELECT ACTIVISM DATA

DEALS INTELLIGENCE | FULL YEAR 2022

				As of Ann. Date				Ann. To Dec. 31
Ann. Date	Target Company	Target Nation	Target Industry	Market Cap (\$Mil)	Activist Investor	Demands	Status	Mkt Cap % Chg
1/7/22	Apple Inc	United States	Technology	2,812,289	Shareholders-Apple Inc	Strategic Direction	Pending	(26.5)
11/21/22	Microsoft Corp	United States	Technology	1,946,493	Northstar Asset Management Group Inc	Shareholder Rights	Pending	(8.2)
10/27/22	Microsoft Corp	United States	Technology	1,818,860	As You Sow Foundation	Shareholder Rights	Pending	(37.0)
6/29/22	Microsoft Corp	United States	Technology	1,804,355	Nordea Bank Abp	Shareholder Rights	Pending	(0.9)
11/16/22	Alphabet Inc	United States	Technology	1,690,302	Christopher Hohn	Shareholder Rights	Pending	5.8
1/8/22	Alphabet Inc	United States	Technology	1,585,333	Shareholders-Alphabet Inc	Shareholder Rights	Pending	(45.9)
1/19/22	Amazon.com Inc	United States	Consumer Cyclicals	1,280,268	New York State Common Retirement Fu	Shareholder Rights	Dissident Victory	(10.6)
4/20/22	Berkshire Hathaway Inc	United States	Financials	769,404	California Public Employees Retirement	Shareholder Rights	Pending	(11.4)
7/1/22	Tesla Inc	United States	Consumer Cyclicals	706,601	Soc Investment Group	Shareholder Rights	Pending	(45.0)
10/24/22	Meta Platforms Inc	United States	Technology	544,046	Altimeter Capital Management LP	Shareholder Rights	Pending	(42.0)
4/20/22	Meta Platforms Inc	United States	Technology	466,047	Shareholder Association of Research an	Shareholder Rights	Pending	(0.9)
3/31/22	Johnson & Johnson	United States	Healthcare	460,183	Shareholder Association of Research an	Shareholder Rights	Pending	0.4
3/22/22	Johnson & Johnson	United States	Healthcare	436,621	Mercy Investment Services Inc	Shareholder Rights	Pending	5.8
3/2/22	Johnson & Johnson	United States	Healthcare	358,849	Vermont Pension Investment Commission	Shareholder Rights	Pending	9.6
5/17/22	JPMorgan Chase & Co	United States	Financials	343,959	Sierra Club	Shareholder Rights	Pending	(8.3)

	Basic	Consumer	Consumer							
Metric*	Materials	Cycl.	Non-Cycl.	Energy	Financials	Healthcare	Industrials	Technology	Telecoms	Utilities
Board Size	11	10.6	12.3	11	12.9	10.7	11	10.3	NA	11.9
CEO Board Member	100%	97.1%	97.4%	100%	100%	100%	100%	98.8%	NA	96.4%
Number of Board Meetings	7.7	7.7	7.5	9.9	10.6	8.4	7.6	7.7	NA	10
Female on Board	28.3	31.7	31.7	27	30.7	31.4	27.3	30.2	NA	31.4
Audit Board Committee	100%	98.6%	100%	100%	98.4%	100%	95.7%	100%	NA	100%
Nomination Board Committee	81.5%	88.6%	71.8%	80.8%	82.3%	75.8%	75.7%	90.7%	NA	58.6%
Compensation Board Committee	96.3%	94.3%	92.3%	100%	95.2%	93.5%	95.7%	97.7%	NA	82.8%
Corporate Governance Board Committee	100%	95.7%	97.4%	92.3%	95.2%	98.4%	94.3%	100%	NA	100%
CSR Sustainability Committee	92.6%	84.3%	92.3%	100%	88.7%	91.9%	81.4%	88.4%	NA	100%
Highest Remuneration Package	14.6	24.3	15.7	16	17	16.6	13.8	25.1	NA	15.4
Total Senior Executives Compensation	31.3	51.9	39.2	40.9	46.3	41.5	33.7	59	NA	34.1
Board Member Compensation	3	2.9	3.5	3.6	3.8	3.6	3	3.3	NA	3.3
Supermajority or Qualified Majority Vote Req	53.8%	57.4%	35.3%	68%	60.7%	54.1%	60.9%	53%	NA	52%
Significant M&A, Shareholders Approval	90%	69.2%	73.1%	85.7%	83%	92.2%	89.7%	86.2%	NA	75%
Confidential Voting Policy	80%	86.4%	95.8%	100%	89.7%	96%	92.1%	85.4%	NA	100%

^{*}Market average based on coverage universe



[•] Shareholder Activism campaigns are tracked by "Intent" mainly from Item 4 clauses in Schedule 13D US Public Filings, other SEC Filings (DEF 14A), Media Sources, Press Releases, Public Shareholder Proposals, Public Letters to Management and Regional Governance Reports. Activist Investors must display a clear confirmation of actions or the potential to take defined actions against a target company to be included in the database.

[·] Scope of coverage includes value creation, changes to the Board of Directors and intent to persuade M&A activity.

Advisor rankings are compiled via public sourcing and quarterly survey disclosures.

Campaign count is based on the announcement date.

[•] All data is as of March 29th, 2022 and sourced from Refinitiv.